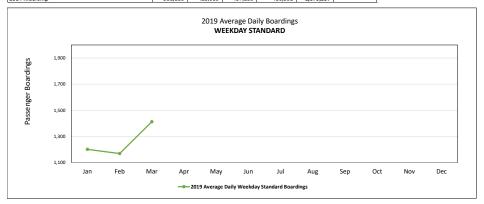
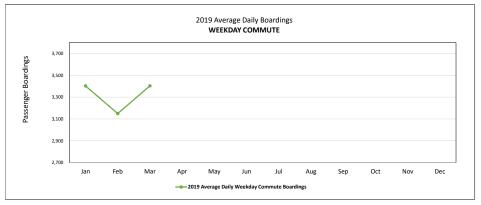
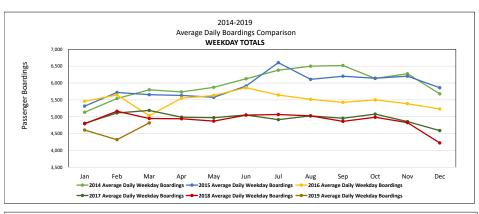
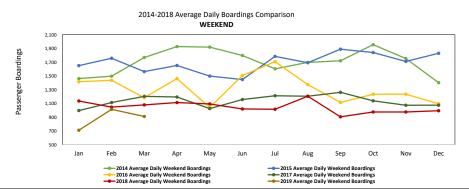


Total Passenger Boardings per Year/Quarter						
	1st Qtr	2nd Qtr	3rd Qtr	4th Qtr	Total	% inc/dec from prior year
2019 Ridership	307,328				307,328	-9.5%
2018 Ridership	339,458	343,628	342,100	325,897	1,351,083	-2.6%
2017 Ridership	348,530	348,438	345,946	334,970	1,377,884	-10.1%
2016 Ridership	371,644	398,192	388,902	374,593	1,533,331	-7.7%
2015 Ridership	387,583	403,515	448,244	421,174	1,660,516	-1.2%
2014 Ridership	381.216	425.010	457.239	416.392	1.679.857	









Attachment 3